SESAME TWIN-L

X-rotor

Sesame Twin-L is a so-called double turnstile. This pedestrian security gate benefis with signifiant space and cost saving in comparison to two single turnstiles installed one near another.

It is a perfect fit for applications with heighest intensity of pedestrian traffic, like stadiums or large factories. Can be supplied both in fully welded or assembly (attractive for transportation) design.



MODEL OF THE FULL-HEIGHT TURNSTILE SERIES GUARANTEES FULL PROTECTION OF THE TERRITORY











Key advantages

- Highest security level, which can make stricter force control than other type of turnstiles
- Can be supplied as fully welded or in disassembled condition which has perfect effect to transportation cost
- Depending on installation place conditions and customer's requirements can be produced of different types of material, for outside/ inside applications, with Y-rotor/ X-rotor, etc
- Low noise system operation
- Successful combination of affordable price and high quality
- Wide range of accessories
- Steadfast housing suitable for high traffic areas
- Can be integrated with any type of access control systems
- Low power consumption
- Wired remote control panel is in a standard kit
- In case of power failure, rotor unlocked in both directions (fail-safe)

Options

- Any access control systems upon request (e.g. passage counter, RFID/Proximity/BioMetric readers, coin acceptor, push button, barcode and QR-code reader)
- OEM / logo application
- Enlargement of passage width up to 800 mm
- Heating/cooling option
- Weather pack IP 54/IP 65
- Canopy/ Roof
- Lane light
- Ramped base mobile/ Square, perforated platform
- Ground frame for installation
- Fail-secure mode under request
- Emergency door

^{*} available upon request





Technical Specifications:

	X-type – 90°	Y-type – 120°
Unit width, mm	2060	2234
Unit length, mm	1341	1158
Unit height, mm	2300	2300
Passage width, mm	570	650
Mechanism	servo-driven	
MCBF	5 000 000 cycles	
Standard housing	Brushed SS AISI 304	
Available housing	Brushed SS AISI 316 Polished SS AISI 304 / AISI 316 Hot dip galvanized Powder coated RAL	

Controlled by:



access control system;



manual control



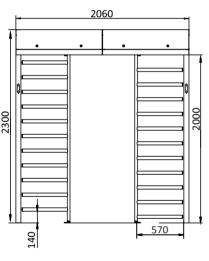
Fail-safe (NO/NO) - when power goes OFF both directions are free.

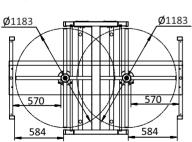
Electrical Specifications:

- Voltage:
 - from the AC (100-240)V, 50/60Hz;
 - from a DC source 12 V;
- Maximum power consumption 160 W per pass.


Y-rotor

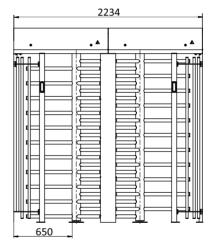
X-rotor

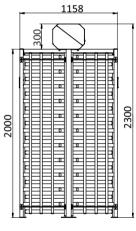


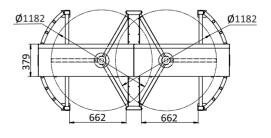


1341









Recommended installation areas:

- Sport Complexes
- Recreation areas
- Governmental Institutions
- Production sites (Industrial Plants)
- Commercial areas
- Education Institutions

- Military Bases
- Urban areas
- Financial Institutions and others



